

E-IS

E-ISSN: 2582-2160 • Website: www.ijfmr.com

• Email: editor@ijfmr.com

Mastering Integration Architectures with Workday Studio: A Framework for Building Scalable and Efficient Integrations

Monu Sharma

Independent researcher, Morgantown WV USA. <u>monufscm@gmail.com</u>

Abstract:

In the modern business landscape, seamless data exchange between systems is essential for efficient operations. Workday Studio, a powerful integrated development environment (IDE), enables developers to create complex integrations within the Workday ecosystem, facilitating connectivity with external systems such as payroll, financial platforms, and other enterprise resource planning (ERP) solutions. Built on the widely used Eclipse platform, Workday Studio offers a versatile suite of tools for developing custom integration solutions, providing greater flexibility than other Workday integration options like connectors or the Enterprise Interface Builder (EIB). Although it operates outside the native Workday platform, Studio seamlessly integrates with Workday applications for deployment, scheduling, and monitoring of integrations.

This paper serves as a comprehensive technical guide to mastering Workday Studio, focusing on its core components, capabilities, and best practices for creating advanced, scalable integrations. It also explores key design patterns, error handling techniques, and performance optimization strategies, helping developers build efficient and reliable integration solutions tailored to modern enterprise needs. By leveraging Workday Studio, organizations can automate and streamline critical business processes, ensuring smoother communication and data flow across diverse systems.

Keywords: Workday Studio, integration design, enterprise applications, error handling, performance optimization, scalability, design patterns, Cloud ERP, Java, XSLT

Introduction:

In today's interconnected business landscape, seamless data exchange between systems is essential for smooth operations. Workday Studio is an advanced integrated development environment (IDE) specifically designed to help developers create to complex integrations within the Workday ecosystem. By facilitating the connection of Workday with external systems like payroll, financial platforms, and other enterprise resource planning (ERP) solutions, Workday Studio empowers organizations to automate and streamline their business processes.

Built on the widely used Eclipse platform, Workday Studio provides developers with a powerful set of tools to design custom integration solutions. Unlike other integration options within Workday, such as pre-built connectors or the Enterprise Interface Builder (EIB), Studio offers greater flexibility for building sophisticated, tailored integrations. While it is not a native part of the Workday platform, it can still interact



seamlessly with Workday applications to launch, schedule, and monitor integrations, whether directly within the Studio IDE or through the Workday application.

This tool is best suited for developers who are familiar with integration programming and comfortable working within an IDE. It includes four main components the Studio IDE itself, integrations and collections for managing and storing integrations, the Workday application for running and monitoring, and Cloud Runtimes for executing integrations. Additionally, Workday Studio supports the inclusion of Java extensions, enabling developers to add custom logic and package third-party libraries within their integrations.

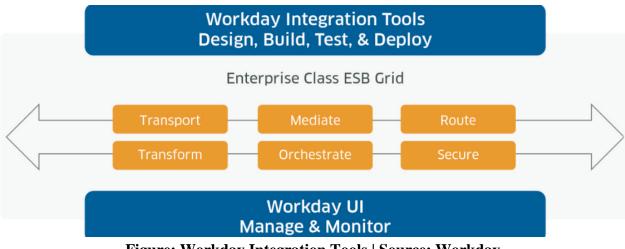


Figure: Workday Integration Tools | Source: Workday

Leverage Workday Studio to fully utilize the power of Workday's integration capabilities-Run your Workday Studio integrations just like any other Workday integration - configure, launch, schedule, monitor, and even audit them with ease.

Take advantage of advanced development tools that are specifically optimized for interacting with your Workday tenant, making integration tasks more efficient and streamlined. Build complex and highly customizable integrations without the need to manage or maintain any on-premise middleware or servers, simplifying your infrastructure.

Workday Studio is a powerful tool designed to address the growing complexity of modern enterprise integrations. With its robust features for data transformation, orchestration, and error handling, it offers developers the flexibility to build high-quality, scalable integrations. This guide will explore key technical aspects of Workday Studio, enabling developers to fully leverage its capabilities. Additionally, this course will introduce you to the Workday Studio development environment, focusing on the creation and management of assemblies. Through hands-on activities and demonstrations, you will gain practical experience in building integration projects and using various components and steps to create custom solutions within the Workday cloud



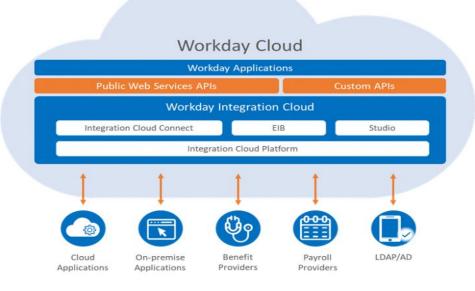


Figure: Workday Integration Cloud | Source: Workday.com

2. Workday Studio Overview

As part of the Workday Integration Cloud Platform, Workday offer a set of user-friendly tools designed to address common integration use cases. Among these tools, Workday Studio stands out as a powerful development environment that enables customers and partners to build advanced, customized integrations to and from the Workday system. Workday Studio provides a flexible platform for creating complex integration flows, supporting a wide range of business scenarios while ensuring scalability, reliability, and seamless data exchange across systems. By leveraging Workday Studio, organizations can meet their unique integration needs, extend Workday functionality, and optimize their enterprise workflows.

2.1 Workday Studio Components

Workday Studio is built on the Eclipse IDE framework and provides a set of custom tools, libraries, and features that extend Eclipse's capabilities. It includes-

Graphical Integration Designer: Allows developers to visually design integration workflows using dragand-drop components.

Project Explorer- This is the project navigator in Studio, displaying all projects saved in the current workspace. Each project folder contains relevant files and references to the collections it belongs to.

Cloud Explorer- Shows the integration cloud servers to which Studio can deploy, as well as currently deployed collections. It allows connections to multiple environments, and if there are connection, authentication, or authorization issues, Studio will display an error or warning icon next to the connection. Palette- Displays all available assembly components that can be added to your project. It includes three sub views-

Design- Shows the assembly diagram.

Source- Displays the XML source code.

Message Builder- A graphical view that helps define message content for elements like the write step. Assembly Editor- A visual representation of the assembly. You can drag and drop components and steps



from the Palette to build the integration flow. To connect components, hover over a source component to reveal connection handles, then drag the handle to the target component.

Properties- Displays configuration details for the currently selected assembly element. You can edit properties and parameters using the tabs on the left-hand side of the view.

Process Monitor- Shows information about the assembly process when an integration is launched. Selecting a process provides detailed insights into its status and execution.

Schema Explorer- Allows exploration of WSDL and XML Schema files, providing utility features for developing assemblies that interact with web services.

Consolidated Report Viewer- Helps analyze the processing steps in an integration assembly, offering insights into the performance and status of the integration flow.

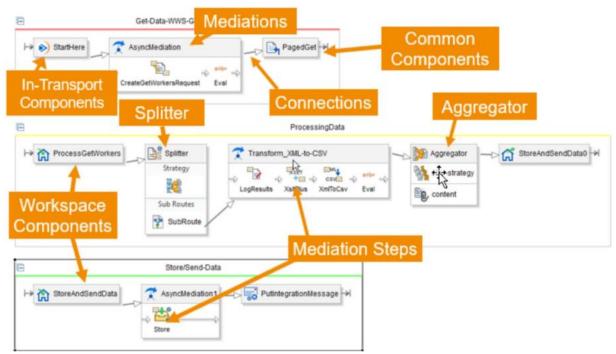


Figure: Workday Studio components | Source: Workday.com

Custom Code Support- Supports Java and XSLT coding for creating complex transformations and logic. **Web Services**- Built-in support for Web Services (SOAP and REST) to facilitate seamless data exchange between Workday and external systems.

Error Handling and Logging- Advanced error handling capabilities and integration with Workday's system to provide detailed logging and exception management.

Debugging Tools- Integrated debugging capabilities to troubleshoot and optimize integration flows.

2.2 Key Features and Benefits

Data Transformation- Workday Studio supports transformations between Workday's XML-based format and various external formats like JSON, CSV, and flat files, enabling data interchange with heterogeneous systems.

Prebuilt Templates and Integration Frameworks- Workday provides a set of pre-configured integration templates and frameworks that help speed up the integration process.

Scalability and Flexibility- The environment allows for designing integrations that can scale with business growth and adapt to evolving system requirements.



Security- Workday Studio provides built-in security features, including encrypted communications and authentication mechanisms for safe data transfers.

3. Advanced Integration Design Concepts

3.1. Design Patterns for Workday Integration

Design patterns are essential in ensuring the maintainability, scalability, and flexibility of integrations. Common design patterns used in Workday Studio include-

Message-based Integration- This pattern involves exchanging data between systems in discrete messages. It is most used for batch processing or real-time data synchronization. Workday supports both inbound and outbound message-based integrations.

Event-driven Integration- This pattern uses events (such as data changes) to trigger integrations. Workday's event-based integration tools allow external systems to respond in real time to changes in Workday data.

Service-Oriented Architecture (SOA)- For complex integrations that require communication with multiple systems, SOA provides a robust framework to orchestrate various service interactions. Workday Studio supports web services-based SOA integrations, making it easier to manage interactions with other enterprise systems.

Point-to-Point Integration- While not as scalable as other patterns, point-to-point integration is sometimes used when the need for complex orchestration is low. It directly connects Workday to a single system without intermediary layers.

3.2. Best Practices in Integration Design

When designing advanced integrations in Workday Studio, certain best practices can significantly improve the performance and maintainability of the solution-

Modularization- Break complex integration flows into smaller, reusable components.

This improves maintainability and reusability while making debugging easier.

Error Handling and Logging - Workday Studio provides robust tools for error handling. Developers should leverage built in error logging and exception management frameworks to ensure issues are captured and can be easily diagnosed.

Version Control- Use version control systems such as Git for managing integration project files. This allows teams to track changes, collaborate more efficiently, and revert to previous versions if necessary.

Consistent Naming Conventions- Establish a consistent naming convention for components, connectors, and variables to enhance readability and reduce the risk of errors.

Testing and Validation- Implement rigorous testing procedures, including unit tests and end-to-end tests, to ensure integration functionality under various conditions. Workday Studio provides tools for simulating integrations to verify correct behavior before deployment.

4. Advanced Techniques in Workday Studio

4.1. Handling Complex Data Transformations

One of the core features of Workday Studio is its ability to handle complex data transformations. Transforming data between different formats is a frequent requirement in integration scenarios. Workday Studio offers several tools for handling these transformations-



XSLT (Extensible Stylesheet Language Transformations)- XSLT is used to define rules for transforming XML data. Developers can use XSLT to map Workday XML data to other formats like CSV, JSON, or flat files.

Custom Java Code- For more advanced transformations, Workday Studio allows embedding custom Java code. This is particularly useful when dealing with complex business logic or needing high-performance transformation processes.

4.2. Optimizing Integration Performance

Performance optimization is critical when building large-scale integrations. Some strategies for optimizing integration performance include-

Batch Processing- For integrations that handle large datasets, batch processing can improve efficiency by processing data in chunks rather than as a single monolithic operation.

Parallel Processing- When multiple services or systems need to be integrated, use parallel processing to speed up data handling and reduce overall processing time.

Asynchronous Processing- Use asynchronous operations for non-time-sensitive tasks. This allows the integration to continue running without waiting for a response from external systems, thus improving throughput.

4.3. Error Handling Strategies

Error handling is a critical aspect of any integration solution. Workday Studio provides several tools for handling errors in a structured way-

Standard Error Handling- Workday Studio's integration framework includes built-in error handling features like automatic retries, transaction rollbacks, and configurable alerts.

Custom Error Handlers- Developers can implement custom error-handling logic using Java, allowing for more granular control over how errors are captured, logged, and responded to.

Exception Management- Workday Studio provides powerful tools for exception management that allow developers to categorize errors, set thresholds, and define retry strategies for failed processes.

4.4. Real-Time Data Synchronization

For integrations that require near real-time data synchronization between Workday and external systems, Workday Studio provides tools for setting up event-driven integrations. By using Web Services (SOAP/REST), integrations can listen for changes in real time and propagate data to other systems as events occur.

5. Assessing Technical Readiness and Integration Requirements for Workday Studio In determining whether Workday Studio is the right tool for your integration needs, it is important to assess your team's technical capabilities and integration requirements. Does your team have the necessary technical experience with technologies like XML, XSLT, SOAP, and WSDL? Understanding these technologies is crucial for leveraging Workday Studio effectively.

Additionally, consider the volume and complexity of integrations you plan to build. If you require integrations that involve multiple data sources, large data sets (up to tens of gigabytes), or complex logic such as dynamic data processing or sophisticated change detection, Workday Studio offers the flexibility to handle these scenarios.

Moreover, if your integration needs include advanced error handling, scalability, and the ability to extend functionality with custom code (e.g., Java, Spring, or third-party services), Workday Studio is well-suited for such use cases. It is also essential to evaluate the level of IT investment required, including time and



E-ISSN: 2582-2160 • Website: <u>www.ijfmr.com</u> • Email: editor@ijfmr.com

resources for learning the tool and establishing formal development disciplines such as source code control, unit testing, debugging, and logging. Lastly, consider whether your organization also needs to develop integrations for other services that provide an Eclipse-based development environment, which may further influence your decision to adopt Workday Studio

6. Case Studies: Real-World Integration Scenarios

The Workday Studio platform offers users a high degree of flexibility to create integrations between any two systems. However, with this flexibility comes added complexity. The goal is to offer useful tips and best practices that help users streamline their approach and simplify the process of building integrations with Workday Studio

6.1. Payroll Integration

In large organizations, integrating Workday's payroll module with an external third-party payroll system is essential for streamlining payroll processing. Using Workday Studio, developers can create a batchbased integration to extract payroll data from Workday, apply necessary data transformations, and load the processed data into the external payroll system in the required format. The integration also includes robust error handling mechanisms to manage scenarios such as data discrepancies, incomplete records, or failed file uploads.

In addition to payroll processing, the General Ledger (GL) serves as the financial history of the organization and is typically imported into the company's Financial System of Record. The GL is pivotal for a variety of financial operations, including regulatory reporting, auditing (to prevent fraud and errors), and financial planning. Specifically, for Payroll GL, each payroll calculation (e.g., the first semimonthly payroll in January) and every Payroll Result (i.e., a pay slip for an individual worker) generates a corresponding Journal Entry. Each Journal Entry consists of multiple Journal Lines that capture detailed accounting for all earnings and withholdings associated with the payroll.

For a company with approximately 2400 employees, this process can result in more than 80,000 rows of Journal Lines in Workday's system, reflecting a complex and large-scale data operation. The integration asset discussed here is designed to generate output data that aligns with the standard fields typically required for General Ledger processing. Additionally, it supports multiple data output formats, including fixed-width and delimited field formats, with flexible date formatting options, all facilitated by prewritten XSLT document transformations.

6.2 Upload a simple document to Google Docs.

To upload a simple document to Google Docs, users can use the Google Drive API to programmatically upload the file





This is a re-usable google upload of the second sec	doc sub-assembly	
Authenticate	CreateUploadRequest	•

Figure- Source: Workday.com

6.3. Human Capital Management (HCM) and External Learning Management System (LMS) Integration

An organization wants to synchronize employee learning records between Workday and an external LMS. By leveraging Workday Studio, an event-driven integration can be created to automatically sync employee learning records when updates are made in either system. Data transformations and custom error handling ensure that the integration works reliably in both directions.

Conclusion

In conclusion, Workday Studio provides a robust platform for building sophisticated integrations within the Workday ecosystem. With its powerful set of tools, developers can create scalable, customizable integration solutions that seamlessly connect Workday with external systems, such as payroll, financial platforms, and other enterprise systems. By employing best practices, design patterns, and advanced techniques in data transformation, performance optimization, and error handling, organizations can ensure efficient and reliable integration workflows. As businesses continue to evolve in an increasingly interconnected environment, staying current with Workday Studio's capabilities will be crucial for meeting the growing complexity of enterprise integration needs. Ultimately, mastering Workday Studio enables organizations to streamline business processes, improve data accuracy, and enhance the overall efficiency of their integration strategies.

As Workday continues to evolve, staying up to date with new features and capabilities will be key to building successful integrations that meet the complex needs of modern enterprises.

References

- 1. Jonathan Pallant, "Integrating Rust with Real-Time Operating Systems on Arm" November 13, 2024 <u>https://community.arm.com/arm-community-blogs/b/tools-software-ides-blog/posts/integrating-rust-with-rtos-on-arm</u>.
- 2. Building Scalable Workday Integrations November 01, 2024 https://www.workday.com/en-us/resources.html
- 3. David C. Chou, Hima Bindu Tripuramallu, Amy Y. Chou, "BI and ERP integration" 1 December 2005 https://www.emerald.com/insight/content/doi/10.1108/09685220510627241/full/html
- 4. Patrick Ziegler, Klaus R. Dittrich, "Data Integration Problems, Approaches, and Perspectives" 2007



https://doi.org/10.1007/978-3-540-72677-7_3

- Victor John M. Cantor, Kim Leng Poh, "Integrated Analysis of Healthcare Efficiency: A Systematic Review" 22 November 2017 https://doi.org/10.1007/s10916-017-0848-7
- 6. Adeel Ehsan, Mohammed Ahmad M. E. Abuhaliqa, Cagatay Catal, Deepti Mishra, "RESTful API Testing Methodologies: Rationale, Challenges, and Solution Directions" 26 April 2022 https://doi.org/10.3390/app12094369